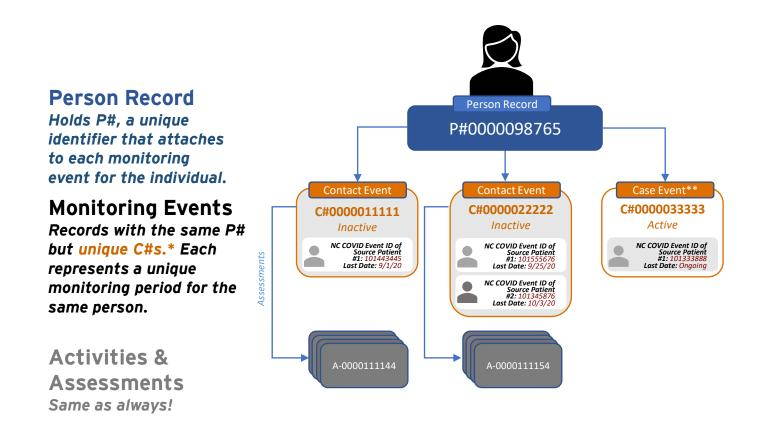


A new functionality has been introduced to CCTO to generate person records, which are used to link monitoring events for the same individual. In light of the recent surge, this update has been designed to work smoothly with existing workflows and minimize disruption. See below for a full description of changes and impact.

## **Monitoring Events & Person Records**

- A monitoring event (ME), formerly called a contact profile, is the record on which contact or case monitoring takes place. Each ME is now associated with a **person record**, which has a unique P# identifier and helps you to see all of an individual's MEs in one place.
- **Person records** display a snapshot of an individual's basic info and list all their MEs in one place. They are stored in a new tab called **People**.
- Because person records help to link an individual's monitoring events, the previous cloning and connecting processes for handling multiple monitoring events are no longer necessary and have been removed from the system. (As a result, Event # is no longer present and any records previously created through cloning have been assigned a unique C#.) See p.6 for info about what to do instead.

#### See the graphic below for an illustration of how a person record fits into CCTO.

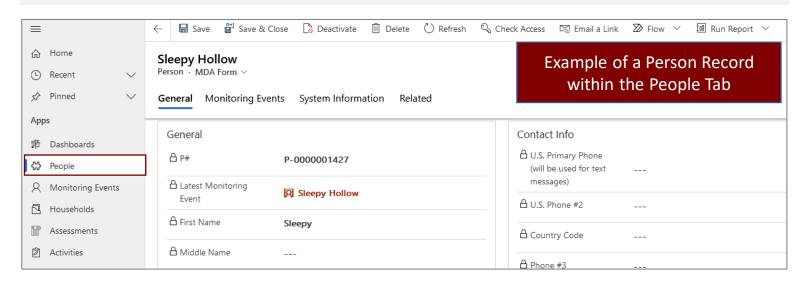


\*Events now have unique C#s. Event #s are no longer necessary, but Legacy Event #s and Legacy C#s can be viewed in system information. \*\*Shown as example – it is still not required to monitor cases within CCTO!



## **Understanding Person Records**

- What is a person record? A person record 1) displays all of the monitoring events (MEs) associated with a particular individual and 2) provides a locked snapshot of their basic information. Each individual who has one or more MEs within CCTO should have one unique person record.
- How is a person record created? A new person record is generated when a new ME is created for someone who does not currently exist within CCTO. When new MEs are created for individuals who already exist within CCTO, they are attached to an existing person record. See <u>p.4</u> for details on how a new person record is created or how an existing ME is associated with a person record.



#### **Information Found on a Person Record**

- The P# (Person #) field is a unique, automatically generated person identifier. This provides a unique identifier for each individual, replacing the old functionality of a C#. (C#s are now used as the unique identifier for each monitoring event; therefore, Event #s are no longer necessary. Legacy C# and Event #s can be viewed on the System Information page.)
- Person records display locked fields with a snapshot of the individual's basic information. This is pulled from the most recent ME to have the Sync to Person Record? field set to "Yes," which happens automatically when a record is edited or manually created (see <u>p.5</u>).

=		~	🖫 Sa	ave 🛱	Save	& Close	beactivate	Ŵ	Delet
	Home	s	leepy l	Hollow	,				
0	Recent 🗸		erson · N						
\$	Pinned 🗸	G	ieneral	Monito	ring E	vents	System Inform	ation	n R
Арр	s		_						_
	Dashboards		Genera					٦	
쑶	People	,	₿ P#			P-	0000001427		
8	Monitoring Events		A Lates Event	t Monitor	ing	R	Sleepy Hollow		
	Households	2	A First	Namo		CI.			
P	Assessments		LI FIISU	Name		216	eepy		
Ż	Activities		A Midd	le Name			-		
公	Referrals		🔒 Last I	Name		Н	ollow		
0	Case Portal Submissi								
•	Locations		A Prefe	rred Nam	e		-		



#### Using Person Records to See an Individual's Monitoring Events

- 1. The *Monitoring Events* page within a person record displays a list of each active and inactive ME that has been associated with this individual's person record.
- 2. You can create a new monitoring event for this individual (previously done through cloning see p.6) by clicking the + New Monitoring Event button on the top right of this page. This will create a new ME that is automatically associated with this person record and that has basic information prepopulated. Remember that if this person already has an active ME you can update this event to include any new information and should not create a duplicate event.

Sleepy Hollow (1)2 Monitoring Events System Information Related General Active MEs ✓ C# ∨ Approved to Sy... V Person V Last Name V First Na C-0000994117 Yes Sleepy Sleepy Hollow Hollow + New Monitoring Event Inactive MEs ✓ C# ∨ | Approved to Sy...  $\checkmark$  | Person  $\checkmark$  | Last Name  $\checkmark$ First Name  $\checkmark$ Household V Household C-0000994018 Yes Sleepy Hollow Hollow Sleepy C-0000994014 Yes Sleepy Hollow Business Serious

## **Using the People Tab**

#### Finding Person Records Using Views

The People Tab contains default views for All People, Person Records with Potential ME Duplicates, Persons Associated with Active MEs, and Persons Associated with My Active MEs.

Because person records are not used for monitoring, they are not marked as active or inactive. To help you find a person who is currently being monitored, you may choose to use the **Persons Associated with Active MEs** or the **Persons Associated with My Active MEs** views.

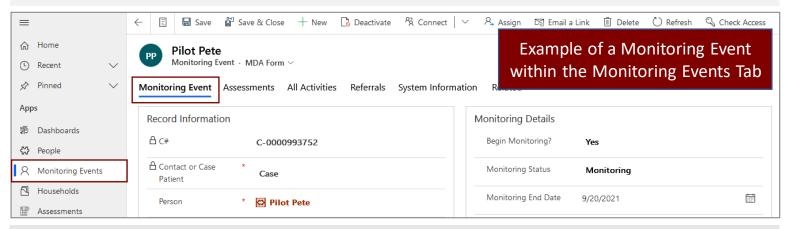
For awareness, the **Person Records with Potential ME Duplicates** view exists in order to list person records with two or more monitoring events that may be potential duplicates. Any people who have an ME flagged as a potential duplicate will appear in this view.

≡		←	🛱 Show Chart	🗒 Delete	~			
ŵ	Home	Δ	II People $\vee$					
Ŀ	Recent 🗸							
\$	Pinned 🗸	~	P# ∨	Last Name 🗸	First			
App	ç		P-0000001621	Patient	Cas			
مەرە #	Dashboards		P-0000001620	Business	Seri			
<b> </b> 🚓	People		P-0000001619	Smith	Sari			
8	Monitoring Events		P-0000001618	Brown	Jam			
	=	÷	Show Chart	🗓 Delete 🛛 🗸	🖒 Refresh	n 🖾 En		
	- Home		Persons associated with My Active MEs $  imes $					
	🕒 Recent 🚿	/						
	🖈 Pinned 🚿	/	✔ P# ∨	Last Name $\checkmark$	First Name 🗸	Household		
	Apps		P-0000001558	Brown	Lucy	Brown (N		
	# Dashboards		P-0000001557	Brown	Linus	Brown (N		
	🖒 People		P-0000001556	Brown	Charlie	Brown (N		
	A Monitoring Events		P-0000001429	Prejudice	Pride			



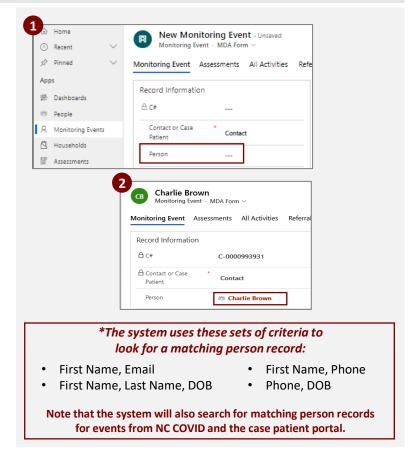
## **Associating Monitoring Events With Person Records**

- What is a monitoring event? Monitoring events (MEs), formerly also called contact or case profiles, are the records on which case or contact monitoring takes place. Each ME has a unique C#. In the most recent CCTO update, all instances of the word "contact" were replaced with "monitoring event."
- How do they relate to person records? Each ME is associated with a person record (see <u>p.2</u>), which lists all MEs for an individual, holds a snapshot of their basic info, and provides a P#. When a new ME is created and the "Person" field is blank, the system will automatically look for a matching person and either 1) associate the ME to an existing person record if a match is found or 2) create a new a person record for the ME if no matching person is found.



#### Associating Monitoring Events with Person Records

- When you create a new ME, there will be a 1. Person field. If you search the system and identify the person associated with this ME, enter them in the Person field. If you do not identify a match, leave Person blank. The system will automatically look for a matching monitoring event\* when the record is saved and 1) associate the current ME with the person record of the matching ME OR 2) create a new person record for this ME as appropriate. A duplicate warning will appear if a person match is found – this is okay! Proceed with saving as long as you are not duplicating an active ME.
- 2. This process may take a few minutes, and you should refresh your screen to verify the associated person record. You can then proceed as normal with assignment and monitoring.

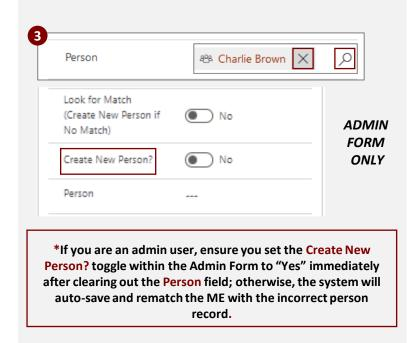




- 3. If the person record identified automatically by the system is incorrect:
  - Clear out the Person field by clicking "x." Search and select the correct existing record within the Person field. OR
  - If a record does not exist, work with an admin user who can use the Create New Person? toggle (or submit a help desk ticket) to override the system matching and create a new person record.\*

For your awareness, the Look for Match (Create New Person if No Match) toggle automatically turns to "Yes" when a ME is saved without a person record associated with it. No action is required to use this toggle, and it exists primarily for data-cleaning purposes.

Each person record has a unique **P#** identifier to mark an individual within CCTO. Due to this, the **C#** field on MEs now describes a unique identifier for an ME, **NOT** an individual. **Therefore, the previous Event # field is no longer necessary, and any records previously created through cloning (which had shared C#s) have been assigned a unique C#.** (*The legacy Event # and C# fields can be found on System Information page.*)



### Understanding P# and C#

<u> </u>	All Activities All Activities	Referrals System Informa	
음 c#	C-0000993762		ue to Persor
Contact or Case Patient	* Case	General	P-0000001427
Person	* 🖾 Sleepy Hollow	A Latest Monitoring	Q Sleepy Hollo

### Syncing Person Records and the "Approved to Sync to Person Record?" Field

- The locked basic info displayed on a person record is a snapshot of the most recent monitoring event that has been *synced* to the person record. (First and Last Name fields will <u>not</u> update when a new ME is synced. If you require this change, please reach out to an admin\* or the help desk.)
- CCTO automatically syncs a person record with the most recently created ME whose Approved to Sync to Person Record? field (found in the System Information page) was set to "Yes." Each time a new ME is created manually within CCTO, this toggle is set to "Yes" and the person record will sync to it automatically; however, records from NC COVID and the case patient portal will be set to "No." An example of this can be seen on the next page.



### Syncing Person Records and the "Approved to Sync to Person Record?" Field (cont'd)

 If a ME should be synced to a person record, you can manually change the toggle from "No" to "Yes." Editing an ME will also automatically sync it to the associated person record.

\*Admins ONLY: To update the name shown on a person record, use the Admin Form to update the First Name, Last Name, AND Full Name (Record Label) fields. See <u>final page</u> for details.

Status Reason Active
A Created From Case
Created From Case
Portal No
Approved to Sync to Person Record? Yes

## Handling Multiple Monitoring Events Using Person Records

### Creating a New Monitoring Event for an Existing Individual (formerly done by "cloning")

- 1. Search for this person within the People Tab and click on their person record.
- 2. Within the person's Monitoring Events page, confirm that they do not already have an active ME in the "Active MEs" box.
- 3. Click **+New Monitoring Event** to create a new monitoring event for this individual. The individual's basic information will be pre-populated on the new ME, and it will automatically be linked to their person record. This replaces the previous cloning functionality. *Proceed with assignment and monitoring as normal; no further action is required.*

	← 🖾 Show Chart 🛍 Delete V 🖒 Refresh All People ∨
	✓   P# ∨   Last Name ∨   First Name 1 H
	P-0000001427 Hollow Sleepy -
eepy Hollow son → MDA Form ∽	2
meral Monitoring	Events System Information Related 3
Active MEs	+ New Monitoring Event :
Active MEs	+ New Monitoring Event : Approved to Sy., v   Person v   Last Name v   First Name v   Household v
	Approved to Sy ∨   Person ∨   Last Name ∨   First Name ∨   Household ∨   Household ∨   Household ∨
	Approved to Sy., V Person V Last Name V First Name V Household V Household
	Approved to 5y V Person V Last Name V First Name V Household V Household V Household V Novehold
✓   C# ∨	Approved to 5y V Person V Last Name V First Name V Household V Household V Household V Novehold
Active MEs	Approved to 5y ∨   Person ∨   Last Name ∨   First Name ∨   Household ∧   Household ∨   Househo

### Linking Active & Inactive Monitoring Events for Same Individual (formerly done by "connecting")\*

- 1. Visit the **Person** field within the active or inactive ME that is not associated with the correct person record. Click "x" to remove the incorrect person record.
- 2. Search and select the appropriate person record to which this ME should be linked.
- 3. When you are finished, save your work. The ME is now linked to the correct person record.

\*As with connecting, this process only applies to nonconcurrent MEs. If a contact is being actively monitored in more than one place, you should follow deduplication processes.

		ments All A	ctivities Referrals		
Record Info	rmation				
₿ C#		C-00009937	/51		
A Contact or Patient	Case *	Case	1		
Person	*	🔛 Sleepy Hol	low X P		
		2	home town	Q	Final Monito Outcome
	Person	*	People		Recent records
-			Home Town P-0000001418		$\sim$
3 日	Save			0	Change View



# FOR ADMINS ONLY

Please note that the **First Name** and **Last Name** on a person record do not update when a new monitoring event is synced and will instead reflect the first monitoring event that created the person.

To update the name listed on a record, admins should access the Admin form and update the First Name, and Last Name AND Full Name (Record Label) fields.

$\leftarrow$	:::	🖬 Save	🛱 Save & Close	📘 Deactivate	🗓 Delete	🖔 Refresh
	Mor		_			
		Admin Form				
Ge	eneral	Monitori	ng Events Syste	em Information	Related	
(	Genera	al				
	₿ P#		P-000000	1896		
	A Late: Even	st Monitoring	g IP Mo	rgan		
ſ		Name (Recor	rd			
	Labe		JP Morga	n		
[	First	Name	JP			
	₿ Mide	dle Name				
Ī	Last	Name	Morgan			
			morgan			